

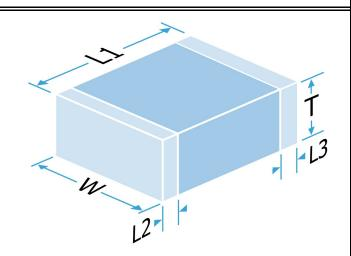
Multilayer Ceramic Chip Capacitor

Part Number: 0402RN101J500PRT

Description: 0402 50Vdc 100pF ±5% C0G/NP0 (1B)

A range of C0G/NP0 MLC capacitors to suit a variety of applications. Available in a wide selection of chip sizes, working voltages and termination options, including FlexiCap $^{\text{TM}}$, the world's first commercially available flexible termination.

Suffix code PXX or PX mandates the use of precious metal electrode (PME) materials. This may incur additional costs.



Mechanical Specification

Size Code

Length (L1) in mm (")

Width (W) in mm (")

Thickness (T) in mm (")

Minimum Termination Band (L2,L3) in mm (")

Maximum Termination Band (L2,L3) in mm (")

Termination Material

Solderability Packaging

Conformal Coating

0402

 $1.0 \pm 0.10 \ (0.04 \pm 0.004)$

 $0.50 \pm 0.10 (0.02 \pm 0.004)$

0.6 Max (0.024 Max)

0.10 (0.004)

0.40 (0.016)

Palladium Silver (Lead Free, RoHS compliant)

Per MIL-STD-202, Method 208

Tape and Reel, 10000 per reel

Not normally required

General Electrical Specification

Rated Voltage

Nominal Capacitance Value

Capacitance Tolerance

Tangent of Loss Angle (Tan δ)

Capacitance and Tan δ Test Conditions

Voltage Proof

(Voltage applied for 5 secs max. @ 50mA max. charge current)

Min Insulation Resistance (IR)

Dielectric Classification

Rated Temperature Range

Maximum Capacitance Change over Temperature Range

Climatic Category (IEC)
Ageing Characteristic

50Vdc

100pF

±5%

≤0.0015

1.0Vrms @ 1MHz

125Vdc

100.00GOhm @ 50Vdc

C0G/NP0 (1B)

-55°C / +125°C

No DC Voltage 0±30ppm/°C

Rated DC Voltage -

55/125/56

Zero

Knowles Precision Devices - Sales

Europe: KPD-Europe-sales@knowles.com
Asia: KPD-Asia-sales@knowles.com

USA: KPD-NA-sales@knowles.com

www.knowlescapacitors.com

This datasheet is for a standard item and is confirmed valid on the date generated, the latest published data for this part may differ and is available at http://www.knowlescapacitors.com or by contacting us.

© The information contained on this drawing is confidential and may not be copied in whole or part in any form or disclosed to a third party without the consent of Knowles and any customer mentioned within this specification.

Data is correct to the best of our knowledge, errors and omissions excepted

иновоно охоорюч.

Date: Tuesday, October 03, 2023

20231003 181537822UTC



Multilayer Ceramic Chip Capacitor

Part Number: 0402RN101J500PRT

Description: 0402 50Vdc 100pF ±5% C0G/NP0 (1B)

Environmental

RoHS Compliant to 2011/65/EC as amended by 2015/863/EU

Compliant

REACH Compliant

235 compliant

California Proposition 65

No exposure risk

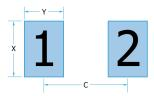
Board Layout

Knowles' conventional 2-terminal chip capacitors can generally be mounted using pad designs in accordance with international specification IPC-7351, Generic Requirements for Surface Mount Design and Land Pattern Standards, but there are some other factors that have been shown to reduce mechanical stress, such as reducing the pad width to less than the chip width. In addition, the position of the chip on the board should be considered.

Some high voltage parts may require modifications to the board layout and/or the addition of a conformal coating to prevent flashover. Refer to application note AN0043 for further information.

IPC-7351 pad design

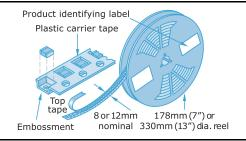
| | 0402 | |
|---|--------|--------|
| С | 0.90mm | 0.035" |
| Υ | 0.65mm | 0.026" |
| X | 0.64mm | 0.025" |



Packaging

Tape packaging information for tape-and-reel parts:

Tape and reel packing of surface mounting chip capacitors for automatic placement are in accordance with IEC60286-3.



Soldering

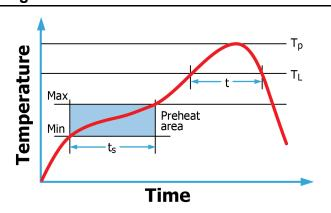
Reflow solder in accordance with IPC-A-610. Recommended reflow profile as laid down in IPC/JEDEC J-STD-020.

Wave soldering is also possible, but care must be taken for case sizes 1210 and larger and component thickness >1.0mm. Trials are encouraged.

Hand soldering is not recommended and can lead to component damage through thermal shock.

PdAg terminations are primarily intended for conductive epoxy attachment - they may be suitable for soldering but trials are recommended.

DLI



Application notes with mounting and handling guidance are available on request.

Johanson MFG

specification.

Knowles Precision Devices - Sales

Compex

This datasheet is for a standard item and is confirmed valid on the date generated, the latest published data for this part may differ and is available at http://www.knowlescapacitors.com or by contacting us.

Europe: KPD-Europe-sales@knowles.com Asia: KPD-Asia-sales@knowles.com

USA: KPD-NA-sales@knowles.com

www.knowlescapacitors.com

The information contained on this drawing is confidential and may not be copied in whole or part ir any form or disclosed to a third party without the consenof Knowles and any customer mentioned within this

Novacap

Data is correct to the best of our knowledge, errors and

Syfer

Date: Tuesday, October 03, 2023

Voltronics