

# KHK53-PXF01700

KH53

**MAGNETIC LINEAR ENCODERS** 



# SICK POMER

# **Ordering information**

Туре	Part no.
KHK53-PXF01700	1036166

Other models and accessories → www.sick.com/KH53

Illustration may differ



# Detailed technical data

# Safety-related parameters

MTTF <sub>D</sub> (mean time to dangerous failure) 20 year	s (EN ISO 13849) <sup>1)</sup>
------------------------------------------------------------	--------------------------------

<sup>1)</sup> This product is a standard product and does not constitute a safety component as defined in the Machinery Directive. Calculation based on nominal load of components, average ambient temperature 40°C, frequency of use 8760 h/a. All electronic failures are considered hazardous. For more information, see document no. 8015532.

### Performance

Measuring range	0 m 1,700 m
Resolution	0.1 mm
Traversing speed	6.6 m/s <sup>1)</sup>
Repeatability	0.3 mm
Measurement accuracy	± 1000 + ME (Tu-25 °C) Tk μm <sup>2)</sup>

<sup>1)</sup> If the max, traversing speed is exceeded or if the measuring elements are left, the corresponding error message is triggered (with SSI: FF FF FE hex).

## Interfaces

Communication interface	PROFIBUS DP <sup>1)</sup>
Bus interface	RS-485, according to EN 50 170-2 (DIN 19245 Parts 1-3) electrically isolated by optocoupler
Position forming time	+ 1.1 ms
Address setting	0 127, Hex switches or Protocol
Data protocol	PROFIBUS DP basic functions (DP-V0)
Bus termination	Via external switches
Set (electronic adjustment)	Via protocol
Encoder profile	Profile for encoders (07hex) - Class 2
Data transmission rate (baud rate)	9.6 kBaud 12 MBaud, Automatic detection
Status information	Operation (green LED) Bus activity (red LED)

 $<sup>^{1)}</sup>$  According to EN 50 170-2 (DIN 19245 Parts 1–3) electrically isolated by optocoupler.

 $<sup>^{2)}</sup>$  If a positional tolerance of  $\pm$  1 mm is observed relative to the nominal distance in the N and Y directions within a measuring element relative to the starting point of this element ME = length of measuring element Tu = ambient temperature in °C. Tk = coefficient of thermal expansion (28  $\mu$ m/°C/m).

# Electrical data

Initialization time	2 s
Supply voltage	10 V 32 V
Power consumption	2.5 W
Connection type	Male connector, 3x, M12
MTTFd: mean time to dangerous failure	20 years (EN ISO 13849) 1)

<sup>1)</sup> This product is a standard product and does not constitute a safety component as defined in the Machinery Directive. Calculation based on nominal load of components, average ambient temperature 40 °C, frequency of use 8760 h/a. All electronic failures are considered hazardous. For more information, see document no. 8015532.

# Mechanical data

Weight	5.2 kg
Length of measuring element	See calculation example
Position tolerance	± 10 mm, see positional tolerances diagram
Read head material	AIMgSiPbF28

# Ambient data

EMC	According to EN 61000-6-2 and EN 61000-6-4 $^{\mathrm{1})}$
Enclosure rating	IP67, with mating connector inserted (IEC 60529)
Operating temperature range	-20 °C +60 °C
Storage temperature range	-40 °C +85 °C
Resistance to shocks	30 g, 10 ms (DIN EN 60 068-2-27)
Resistance to vibration	10 g, 20 Hz 250 Hz (EN 60068-2-6)

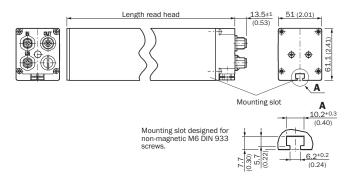
 $<sup>^{1)}\,\</sup>mathrm{EMC}$  according to the standards quoted is achieved if shielded cables are used.

# Classifications

ECLASS 5.0	27270705
ECLASS 5.1.4	27270705
ECLASS 6.0	27270705
ECLASS 6.2	27270705
ECLASS 7.0	27270705
ECLASS 8.0	27270705
ECLASS 8.1	27270705
ECLASS 9.0	27270705
ECLASS 10.0	27270705
ECLASS 11.0	27270705
ECLASS 12.0	27274304
ETIM 5.0	EC002544
ETIM 6.0	EC002544
ETIM 7.0	EC002544
ETIM 8.0	EC002544
UNSPSC 16.0901	41111613

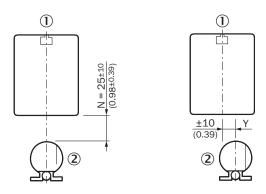
# Dimensional drawing (Dimensions in mm (inch))

# Read head PROFIBUS



### Position tolerance

# KH53

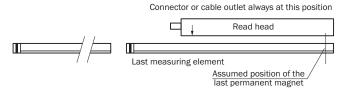


All dimensions in mm (inch)

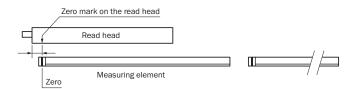
The operating reliability and accuracy of the measuring system depends on (amongst other things) compliance with the position tolerances. Magnetic or magnetizable materials are not permitted within 80 mm of the encoder or the measuring element.

- ① Read head
- ② Measuring element

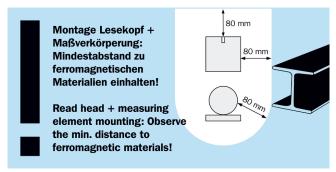
End of measurement path



# Start of measuring path



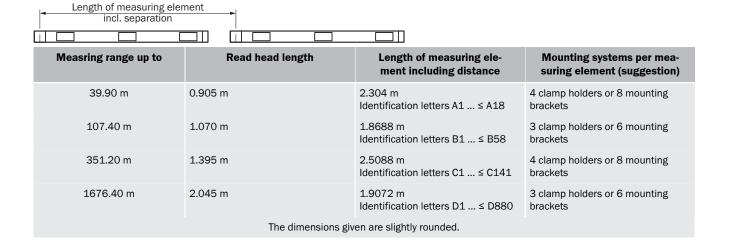
# Assembly note



Only use non ferro-magnetic materials for the assembly base of the read head. A separation distance of 80 mm must be observed for ferro-magnetic materials (e.g., iron).

# Length of measuring element

#### KH53 PROFIBUS



#### Recommended accessories

Other models and accessories → www.sick.com/KH53

	Brief description	Туре	Part no.	
Programming	Programming and configuration tools			
<b>33</b> :	Programming tool for ATM60, ATM90, and KH53	PGT-01-S	1030111	
Mounting brackets and plates				
	Mounting bracket for KH53 measuring elements, without mounting hardware for the background	BEF-WK-KHT53	2029159	

	Brief description	Туре	Part no.	
Terminal and alignment brackets				
	Spacer for KHT53, without mounting hardware for the background	BEF-KHA-KHT53	2042468	
Others				
	<ul> <li>Connection type head A: Flying leads</li> <li>Connection type head B: Flying leads</li> <li>Signal type: PROFIBUS DP</li> <li>Cable: 2-wire, PUR</li> <li>Description: PROFIBUS DP, shielded</li> </ul>	LTG-2102-MW	6021355	
	Connection type head A: Female connector, M12, 4-pin, straight, A-coded     Description: Unshielded, Head A: female connector, M12, 4-pin, straight, unshielded, for power supply, for cable diameter 4 mm 6 mm Head B: -     Connection systems: Screw-type terminals     Permitted cross-section: ≤ 0.75 mm²	DOS-1204-G	6007302	
	<ul> <li>Connection type head A: Female connector, M12, 5-pin, straight, B-coded</li> <li>Signal type: PROFIBUS DP</li> <li>Description: PROFIBUS DP, shielded, Head A: M12 female connector, 5-pin, straight, B-coded, PROFIBUS DP, shielded, for cable diameter 4 mm 9 mm Head B: -</li> <li>Connection systems: Screw-type terminals</li> <li>Permitted cross-section: ≤ 0.75 mm²</li> </ul>	DOS-1205-GQ	6021353	
	• Connection type head A: Male connector, M12, 5-pin, straight, B-coded • Signal type: PROFIBUS DP • Description: PROFIBUS DP, shielded, Head A: male connector, M12, 5-pin, straight, B coded, shielded, for cable diameter 4 mm 9 mm Head B: - • Connection systems: Screw-type terminals • Permitted cross-section: ≤ 0.75 mm²	STE-1205-GQ	6021354	
	<ul> <li>Connection type head A: Male connector, M12, 4-pin, straight, B-coded</li> <li>Signal type: PROFIBUS DP</li> <li>Description: PROFIBUS DP, terminal resistor</li> </ul>	STE-END-Q	6021156	
1	<ul> <li>Connection type head A: Female connector, M12, 5-pin, straight, B-coded</li> <li>Connection type head B: Flying leads</li> <li>Signal type: PROFIBUS DP</li> <li>Cable: 30 m, 2-wire, PUR, halogen-free</li> <li>Description: PROFIBUS DP, twisted pair, shielded</li> <li>Connection systems: Flying leads</li> <li>Application: Zones with oils and lubricants</li> </ul>	DOL-1205-G30MQ	6032639	
	<ul> <li>Connection type head A: Female connector, M12, 5-pin, straight, B-coded</li> <li>Connection type head B: Flying leads</li> <li>Signal type: PROFIBUS DP</li> <li>Cable: 50 m, 2-wire, PUR, halogen-free</li> <li>Description: PROFIBUS DP, twisted pair, shielded</li> <li>Connection systems: Flying leads</li> <li>Application: Zones with oils and lubricants</li> </ul>	DOL-1205-G50MQ	6032861	
<b>*</b>	<ul> <li>Connection type head A: Female connector, M12, 4-pin, straight, A-coded</li> <li>Connection type head B: Flying leads</li> <li>Signal type: Sensor/actuator cable</li> <li>Cable: 5 m, 4-wire, PVC</li> <li>Description: Sensor/actuator cable, unshielded</li> <li>Application: Zones with chemicals</li> </ul>	YF2A14- 050VB3XLEAX	2096235	
Pio.	<ul> <li>Connection type head A: Male connector, M12, 2-pin, straight, B-coded</li> <li>Connection type head B: Flying leads</li> <li>Signal type: Fieldbus, PROFIBUS DP</li> <li>Cable: 15 m, 2-wire, PUR, halogen-free</li> <li>Description: Fieldbus, PROFIBUS DP, shielded</li> <li>Application: Drag chain operation, Zones with oils and lubricants</li> </ul>	YM2B22- 150PB1XLEAX	2106276	

	Brief description	Type	Part no.	
To a	<ul> <li>Connection type head A: Male connector, M12, 2-pin, straight, B-coded</li> <li>Connection type head B: Flying leads</li> <li>Signal type: Fieldbus, PROFIBUS DP</li> <li>Cable: 5 m, 2-wire, PUR, halogen-free</li> <li>Description: Fieldbus, PROFIBUS DP, shielded</li> <li>Application: Drag chain operation, Zones with oils and lubricants</li> </ul>	YM2B22- 050PB1XLEAX	2106270	
No.	<ul> <li>Connection type head A: Male connector, M12, 2-pin, straight, B-coded</li> <li>Connection type head B: Flying leads</li> <li>Signal type: Fieldbus, PROFIBUS DP</li> <li>Cable: 10 m, 2-wire, PUR, halogen-free</li> <li>Description: Fieldbus, PROFIBUS DP, shielded</li> <li>Application: Drag chain operation, Zones with oils and lubricants</li> </ul>	YM2B22- 100PB1XLEAX	2106271	
	<ul> <li>Connection type head A: Female connector, M12, 2-pin, straight, B-coded</li> <li>Connection type head B: Flying leads</li> <li>Signal type: Fieldbus, PROFIBUS DP</li> <li>Cable: 10 m, 2-wire, PUR, halogen-free</li> <li>Description: Fieldbus, PROFIBUS DP, shielded</li> <li>Application: Drag chain operation, Zones with oils and lubricants</li> </ul>	YF2B22- 100PB1XLEAX	2106269	
	YF2B22-150PB1XLEAX	YF2B22- 150PB1XLEAX	2106272	
	YF2B22-200PB1XLEAX	YF2B22- 200PB1XLEAX	2106273	
	<ul> <li>Connection type head A: Female connector, M12, 2-pin, straight, B-coded</li> <li>Connection type head B: Flying leads</li> <li>Signal type: Fieldbus, PROFIBUS DP</li> <li>Cable: 5 m, 2-wire, PUR, halogen-free</li> <li>Description: Fieldbus, PROFIBUS DP, shielded</li> <li>Application: Drag chain operation, Zones with oils and lubricants</li> </ul>	YF2B22- 050PB1XLEAX	2121936	
Magnetic line	Magnetic linear encoders			
	• System part: Mounting gauge • Measuring range: 0 m 1,700 m	KHM53-XXX01700	1030087	
	<ul> <li>System part: Measuring element</li> <li>Measuring range: 0 m 1,700 m</li> <li>Code type: Coded</li> </ul>	KHT53-XXX01700	1030085	
	<ul> <li>System part: Measuring element</li> <li>Measuring range: 0 m 1,700 m</li> <li>Code type: Universal configurable</li> </ul>	KHU53-XXX01700	1030086	

# SICK AT A GLANCE

SICK is one of the leading manufacturers of intelligent sensors and sensor solutions for industrial applications. A unique range of products and services creates the perfect basis for controlling processes securely and efficiently, protecting individuals from accidents and preventing damage to the environment.

We have extensive experience in a wide range of industries and understand their processes and requirements. With intelligent sensors, we can deliver exactly what our customers need. In application centers in Europe, Asia and North America, system solutions are tested and optimized in accordance with customer specifications. All this makes us a reliable supplier and development partner.

Comprehensive services complete our offering: SICK LifeTime Services provide support throughout the machine life cycle and ensure safety and productivity.

For us, that is "Sensor Intelligence."

# **WORLDWIDE PRESENCE:**

Contacts and other locations -www.sick.com

