


Vishay Semiconductors

High Brightness LED, Ø 5 mm Untinted Non-Diffused Package



DESCRIPTION

The VLC.51.. series is a clear, non-diffused 5 mm LED for high end applications where supreme luminous intensity and a very small emission angle is required.

These lamps with clear untinted plastic case utilize the highly developed ultrabright AllnGaP technology.

The very small viewing angle of these devices provide a very high luminous intensity.

PRODUCT GROUP AND PACKAGE DATA

- Product group: LED
- Package: 5 mm
- · Product series: power
- Angle of half intensity: ± 9°

FEATURES

- Untinted non-diffused lens
- Utilizing ultrabright AllnGaP technology
- Very high luminous intensity
- · Very small emission angle
- High operating temperature: T_i (chip junction temperature) up to 125 °C for AllnGaP devices
- · Luminous intensity and color categorized for each packing unit
- ESD-withstand voltage: Up to 2 kV according to JESD22-A114-B
- AEC-Q101 qualified
- Material categorization: For definitions of compliance please see www.vishay.com/doc?99912

APPLICATIONS

- Interior and exterior lighting
- Outdoor LED panels, displays
- Instrumentation and front panel indicators
- · Central high mounted stop lights (CHMSL) for motor vehicles
- Replaces incandescent lamps
- · Traffic signals and signs
- Light guide design

PARTS TABLE														
PART	COLOR	LUMINOUS INTENSITY (mcd)		at I _F (mA)	WAVELENGTH (nm)		at I _F	FORWARD VOLTAGE (V)		at I _F (mA)	TECHNOLOGY			
		MIN.	TYP.	MAX.	(IIIA)	MIN.	TYP.	MAX.	(mA)	MIN.	TYP.	MAX.	(IIIA)	
VLCS5130	Red	7500	25 000	-	50	620	624	630	50	-	2.2	3.0	50	AllnGaP on Si

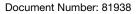
ABSOLUTE MAXIMUM RATINGS ($T_{amb} = 25 \text{ °C}$, unless otherwise specified) VLCS5130							
PARAMETER	TEST CONDITION	TEST CONDITION SYMBOL					
Reverse voltage ⁽¹⁾		V _R	5				
DC forward current	$T_{amb} \le 85^{\circ}C$	١ _F	50				

DO IOI Ward current		١F	50	ША
Surge forward current	$t_p \le 10 \ \mu s$	I _{FSM}	0.1	А
Power dissipation		Pv	150	mW
Junction temperature		Tj	125	°C
Operating temperature range		T _{amb}	- 40 to + 100	°C
Storage temperature range		T _{stg}	- 40 to + 100	°C
Soldering temperature	$t \le 5$ s, 2 mm from body	T _{sd}	260	°C
Thermal resistance junction/ambient		R _{thJA}	300	K/W

Note

⁽¹⁾ Driving the LED in reverse direction is suitable for short term application

Rev. 1.3, 25-Apr-13



UNIT ν mΔ



eЗ

RoHS

COMPLIANT

HALOGEN

FREE

GREEN

(5-2008)

www.vishay.com

VLCS5130

Vishay Semiconductors

OPTICAL AND ELECTRICAL CHARACTERISTICS ($T_{amb} = 25$ °C, unless otherwise specified) VLCS5130, RED							
PARAMETER	TEST CONDITION	PART	SYMBOL	MIN.	TYP.	MAX.	UNIT
Luminous intensity ⁽¹⁾	I _F = 50 mA	VLCS5130	Ι _V	7500	25 000	-	mcd
Dominant wavelength (2)	I _F = 50 mA		λ_d	620	624	630	nm
Peak wavelength	I _F = 50 mA		λρ	-	631	-	nm
Spectral bandwidth at 50 % Irel max.	I _F = 50 mA		Δλ	-	18	-	nm
Angle of half intensity	I _F = 50 mA		φ	-	± 9	-	deg
Forward voltage ⁽³⁾	I _F = 50 mA		V _F	-	2.2	3.0	V
Reverse voltage	I _R = 10 μΑ		V _R	5	-	-	V
Temperature coefficient of V _F	I _F = 50 mA		TC _{VF}	-	- 2	-	mV/K
Temperature coefficient of λ_d	I _F = 50 mA		TCλd	-	0.05	-	nm/K

Notes

 $^{(1)}$ In one packing unit $I_{Vmax.}/I_{Vmin.} \leq 2.0$

⁽²⁾ Wavelengths are tested at a current pulse duration of 25 ms and a tolerance of ± 1 nm

 $^{(3)}$ Forward voltages are tested at a current pulse duration of 1 ms and a tolerance of \pm 0.05 V

LUMINOUS INTENSITY CLASSIFICATION						
GROUP	LIGHT INTENSITY (mcd)					
GROOP	MIN.	MAX.				
MM	7500	15 000				
NN	10 000	20 000				
PP	13 500	27 000				
QQ	18 000	36 000				
RR	24 000	48 000				
SS	32 000	64 000				
Π	43 000	86 000				
UU	57 500	115 000				

Note

•

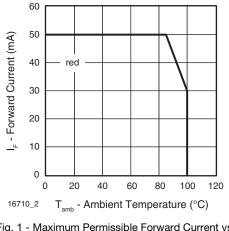
Luminous intensity is tested at a current pulse duration of 25 ms and an accuracy of \pm 11 %.

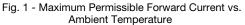
The above type numbers represent the order groups which include only a few brightness groups. Only one group will be shipped on each reel (there will be no mixing of two groups on each reel).

In order to ensure availability, single brightness groups will not be orderable.

In a similar manner for colors where wavelength groups are measured and binned, single wavelength groups will be shipped in any one reel. In order to ensure availability, single wavelength groups will not be orderable.

TYPICAL CHARACTERISTICS ($T_{amb} = 25 \text{ °C}$, unless otherwise specified)





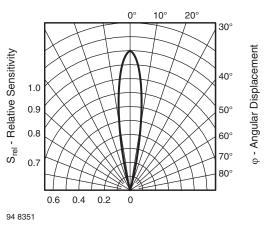


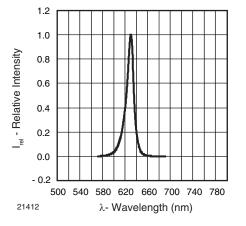
Fig. 2 - Relative Intensity vs. Angular Displacement

Rev. 1.3, 25-Apr-13

2 For technical questions, contact: <u>LED@vishay.com</u> Document Number: 81938

THIS DOCUMENT IS SUBJECT TO CHANGE WITHOUT NOTICE. THE PRODUCTS DESCRIBED HEREIN AND THIS DOCUMENT ARE SUBJECT TO SPECIFIC DISCLAIMERS, SET FORTH AT www.vishay.com/doc?91000

Vishay Semiconductors



www.vishay.com

Fig. 3 - Relative Intensity vs. Wavelength

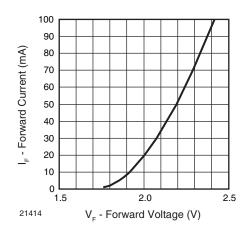


Fig. 4 - Forward Current vs. Forward Voltage

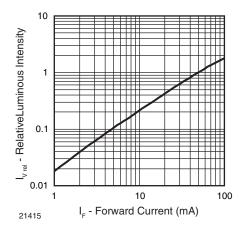


Fig. 5 - Relative Luminous Intensity vs. Forward Current

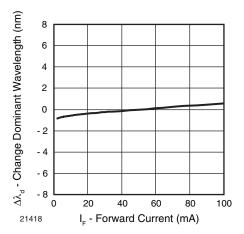


Fig. 6 - Change of Dominant Wavelength vs. Forward Current

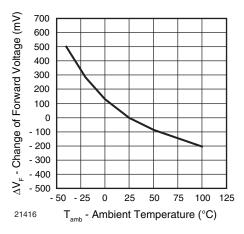


Fig. 7 - Change of Forward Votage vs. Ambient Temperature

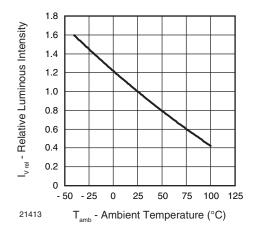


Fig. 8 - Relative Luminous Intensity vs. Ambient Temperature

THIS DOCUMENT IS SUBJECT TO CHANGE WITHOUT NOTICE. THE PRODUCTS DESCRIBED HEREIN AND THIS DOCUMENT ARE SUBJECT TO SPECIFIC DISCLAIMERS, SET FORTH AT www.vishay.com/doc?91000



VLCS5130

Vishay Semiconductors

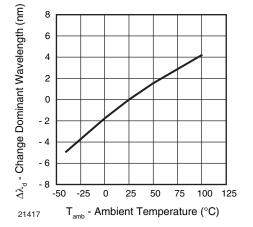
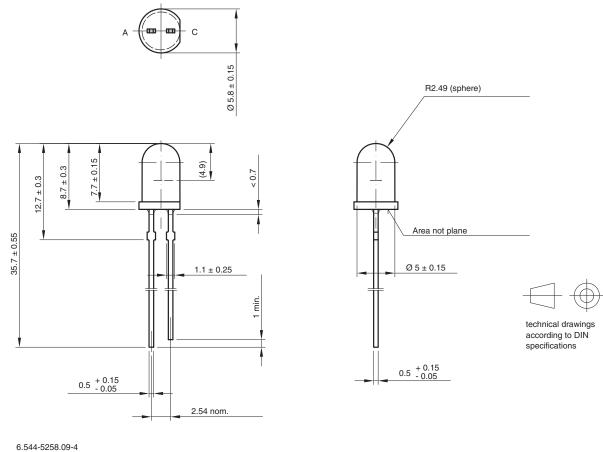


Fig. 9 - Change of Dominant Wavelength vs. Ambient Temperature

PACKAGE DIMENSIONS in millimeters



Issue: 4; 19.05.09

THIS DOCUMENT IS SUBJECT TO CHANGE WITHOUT NOTICE. THE PRODUCTS DESCRIBED HEREIN AND THIS DOCUMENT ARE SUBJECT TO SPECIFIC DISCLAIMERS, SET FORTH AT www.vishay.com/doc?91000



Vishay

Disclaimer

ALL PRODUCT, PRODUCT SPECIFICATIONS AND DATA ARE SUBJECT TO CHANGE WITHOUT NOTICE TO IMPROVE RELIABILITY, FUNCTION OR DESIGN OR OTHERWISE.

Vishay Intertechnology, Inc., its affiliates, agents, and employees, and all persons acting on its or their behalf (collectively, "Vishay"), disclaim any and all liability for any errors, inaccuracies or incompleteness contained in any datasheet or in any other disclosure relating to any product.

Vishay makes no warranty, representation or guarantee regarding the suitability of the products for any particular purpose or the continuing production of any product. To the maximum extent permitted by applicable law, Vishay disclaims (i) any and all liability arising out of the application or use of any product, (ii) any and all liability, including without limitation special, consequential or incidental damages, and (iii) any and all implied warranties, including warranties of fitness for particular purpose, non-infringement and merchantability.

Statements regarding the suitability of products for certain types of applications are based on Vishay's knowledge of typical requirements that are often placed on Vishay products in generic applications. Such statements are not binding statements about the suitability of products for a particular application. It is the customer's responsibility to validate that a particular product with the properties described in the product specification is suitable for use in a particular application. Parameters provided in datasheets and / or specifications may vary in different applications and performance may vary over time. All operating parameters, including typical parameters, must be validated for each customer application by the customer's technical experts. Product specifications do not expand or otherwise modify Vishay's terms and conditions of purchase, including but not limited to the warranty expressed therein.

Hyperlinks included in this datasheet may direct users to third-party websites. These links are provided as a convenience and for informational purposes only. Inclusion of these hyperlinks does not constitute an endorsement or an approval by Vishay of any of the products, services or opinions of the corporation, organization or individual associated with the third-party website. Vishay disclaims any and all liability and bears no responsibility for the accuracy, legality or content of the third-party website or for that of subsequent links.

Vishay products are not designed for use in life-saving or life-sustaining applications or any application in which the failure of the Vishay product could result in personal injury or death unless specifically qualified in writing by Vishay. Customers using or selling Vishay products not expressly indicated for use in such applications do so at their own risk. Please contact authorized Vishay personnel to obtain written terms and conditions regarding products designed for such applications.

No license, express or implied, by estoppel or otherwise, to any intellectual property rights is granted by this document or by any conduct of Vishay. Product names and markings noted herein may be trademarks of their respective owners.

© 2024 VISHAY INTERTECHNOLOGY, INC. ALL RIGHTS RESERVED

Revision: 01-Jul-2024